




## GLOBAL STANDARD COOLER COOL-Line



GLOBAL STANDARD Cool-Line A



## **OIL-TO-AIR COOLING SYSTEMS WITH AC-MOTOR**

#### **PRODUCT INFORMATION**

AKG CooL-Line is a standard line of products from the market leader in high performance aluminum cooling systems. AKG is best known for it's world-wide presence, German engineering and extremely reliable product quality on the one hand and very competitive prices on the other hand.

The CooL-Line type series consist of different models for mobile and stationary applications and are available through our global specialist dealer network. This line of products embraces all-purpose complete cooling systems that comply with European or American Standards, is suited for normal or rugged environmental operating conditions, and is powered by AC-, DC- or hydraulic-motor-driven fans and is also available with noise-optimized models.

All of AKG's solutions have been developed with state-of-theart technology, produced in compliance with the highest quality standards and are comprehensively tested in the company's own research and test facility.

#### FEATURES OF THE A/AL SERIES:

- High-Performance Aluminum cooling assemblies
- AC-motor powered fan
- The heat is transferred from the medium to be cooled to the ambient air
- Cooler can be universally used in hydraulic oil, transmission oil, engine oil, lubricating oil and coolant circuits
- For the cooling of mineral oil, synthetic oil, biological oil as well as of HFA, HFB, HFC and HFD liquids and water with at least 50 per cent of antifreeze and anticorrosive additives (other media available)
- Can be exposed to operating pressures of up to 26 bar or 17 bar, depending on model

#### **BENEFITS:**

- Highly flexible complete, ready-to-use cooling packages
- Compact and robust design, field-tested during many years of use in rugged real life conditions
- Largest and most comprehensive series of industrial coolers
- Best heat transfer results per given cooler size due to comprehensive research and development
- Highest quality due to professional engineering and inhouse manufacturing
- Available from stock or at short notice
- As a standard, equipped with AKG's patented double-life hollow sections designed to increase cooler service life
- As a standard feature, available with louvered high-performance air fins or alternatively with non-louvered low fouling cooling air fins (AR-Series)
- Noise-optimized models available (low-noise series)

#### A/AL-Series FEATURES/BENEFITS

New A optimized series coolers with louvered fin design provides the best HEAT TRANSFER per given cooler size in the industry.

- New A optimized series coolers offer increased performance with lower pressure drop than current same size AKG THERMAL SYSTEMS AC SERIES COOLERS.
- New AL low noise series coolers offer slower fan speeds for reduced noise level & lower fan HP requirements.
- New A/AL optimized series coolers have proprietary R & D designed, engineered and tested internal and external fins unique to AKG THERMAL SYSTEM coolers.
- All A/AL series coolers are available with internal pressure BYPASS option.
- New A/AL optimized series coolers offer the largest, most comprehensive cooler size ranges with competitive pricing and deliveries from stock.

#### PATENTED FLEXIBLE AKG HOLLOW PROFILE




CooL-Line uses patented AKG hollow profiles to reduce local peak strains. This way the strength of heat exchangers is significantly increased and their service life time considerably prolonged.

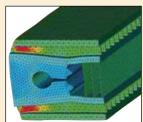
## AKG HOLLOW PROFILE FEATURES:

- Reduced Strain:

Strength calculations show that when using AKG hollow profiles maximum strain is reduced by a factor of 2

 Prolonged Service Life Time: Extensive rig tests have shown that service life time increases by a factor ranging from 3 to 5





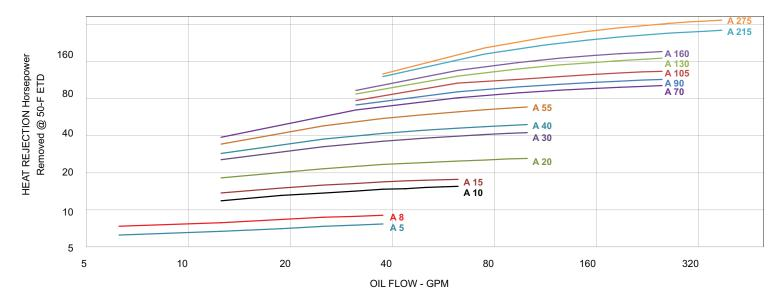
with standard profile

with hollow profile

Thermal Products, Inc. / Phone: (518) 877-0231 / Email: sales@thermalproducts.com / Website: www.thermalproducts.com



## STANDARD MODELS PERFORMANCE DATA (A-SERIES)

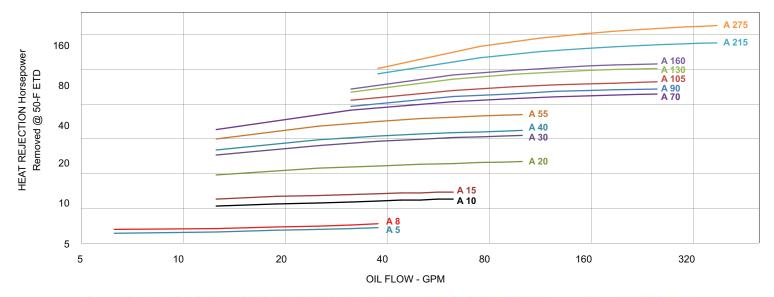




# Specifications:Maximum Working Pressure (A5 through A130)377 PSIMaximum Working Pressure (A160 through A275)250 PSIMaximum Working Temperature250 °F

| Materials:        |                                   |
|-------------------|-----------------------------------|
| Cooler            | Aluminum                          |
| Shroud            | Power Painted Steel               |
| Fan Guard         | Zinc Plated Steel                 |
| Fan Blade         | Polypropylene Blades Aluminum Hub |
| Mounting Brackets | Powder Painted Steel              |

## LOW NOISE MODELS PERFORMANCE DATA (AL-SERIES)



Thermal Products, Inc. / Phone: (518) 877-0231 / Email: sales@thermalproducts.com / Website: www.thermalproducts.com



## A/AL SERIES TECHNICAL DATA

| Model<br>Size | HP RPM      |             | Motor Frame   |               | Voltage<br>(3 Phase) | Hz       | Full Load<br>Amps 230 V |      | Approx. Noise<br>Level (dB(A), 1m) |    | Working<br>Pressure | Approx.<br>Shipping<br>Weight |
|---------------|-------------|-------------|---------------|---------------|----------------------|----------|-------------------------|------|------------------------------------|----|---------------------|-------------------------------|
| 0126          | А           | AL          | А             | AL            | (0111030)            |          | А                       | AL   | А                                  | AL | (psi)               | (lbs)                         |
| A/AL5         | 1/3<br>3425 | 1/4<br>1700 | IEC 63        | IEC 63        | 230/460<br>200/400   | 60<br>50 | 1.1                     | 1    | 77                                 | 65 | 377                 | 37                            |
| A/AL8         | 1/3<br>3425 | 1/4<br>1700 | IEC 63        | IEC 63        | 230/460<br>200/400   | 60<br>50 | 1.1                     | 1    | 77                                 | 65 | 377                 | 43                            |
| A/AL10        | 1/2<br>3425 | 1/3<br>1700 | IEC 71        | IEC 71        | 230/460<br>200/400   | 60<br>50 | 1.6                     | 1.4  | 81                                 | 69 | 377                 | 46                            |
| A/AL15        | 1/2<br>3425 | 1/3<br>1700 | IEC 71        | IEC 71        | 230/460<br>200/400   | 60<br>50 | 1.6                     | 1.4  | 86                                 | 73 | 377                 | 57                            |
| A/AL20        | 1/2<br>1700 | 1/3<br>1140 | IEC 71        | IEC 80        | 230/460<br>200/400   | 60<br>50 | 1.8                     | 1.3  | 83                                 | 74 | 377                 | 67                            |
| A/AL30        | 1<br>1725   | 1/2<br>1140 | NEMA<br>56C   | NEMA<br>56C   | 208-230/460          | 60*      | 3.8                     | 2.4  | 86                                 | 75 | 377                 | 137                           |
| A/AL40        | 1<br>1725   | 1/2<br>1140 | NEMA<br>56C   | NEMA<br>56C   | 208-230/460          | 60*      | 3.8                     | 2.4  | 88                                 | 79 | 377                 | 169                           |
| A/AL55        | 2<br>1725   | 3/4<br>1140 | NEMA<br>56C   | NEMA<br>56C   | 208-230/460          | 60*      | 6.2                     | 3    | 92                                 | 83 | 377                 | 205                           |
| A/AL70        | 2<br>1725   | 3/4<br>1140 | NEMA<br>56C   | NEMA<br>56C   | 208-230/460          | 60*      | 6.2                     | 3    | 92                                 | 83 | 377                 | 240                           |
| A/AL90        | 3<br>1725   | 1<br>1140   | NEMA<br>56C   | NEMA<br>56C   | 208-230/460          | 60*      | 8.6                     | 4    | 94                                 | 85 | 377                 | 277                           |
| A/AL105       | 3<br>1725   | 1<br>1140   | NEMA<br>56C   | NEMA<br>56C   | 208-230/460          | 60*      | 8.6                     | 4    | 95                                 | 86 | 377                 | 290                           |
| A/AL130       | 5<br>1740   | 1.5<br>1140 | NEMA<br>184TC | NEMA<br>184TC | 208-230/460          | 60*      | 13.2                    | 5.7  | 97                                 | 88 | 377                 | 414                           |
| A/AL160       | 7.5<br>1740 | 2<br>1140   | NEMA<br>213TC | NEMA<br>213TC | 208-230/460          | 60*      | 19.6                    | 7.4  | 98                                 | 89 | 250                 | 560                           |
| A/AL215       | 10<br>1740  | 5<br>1140   | NEMA<br>215TC | NEMA<br>213TC | 208-230/460          | 60*      | 26                      | 17.6 | 101                                | 92 | 250                 | 640                           |
| A/AL275       | 10<br>1740  | 5<br>1140   | NEMA<br>215TC | NEMA<br>213TC | 208-230/460          | 60*      | 26                      | 17,6 | 101                                | 92 | 250                 | 710                           |

Electric Motors are TEFC and are not thermally protected.

Actual rating may vary with motor brand. Check motor nameplate for actual rating.

Motor RPM is reduced by 1/6 for 50 Hz service.

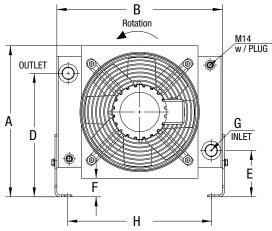
\* - 3 Phase motors available in 50 Hz.

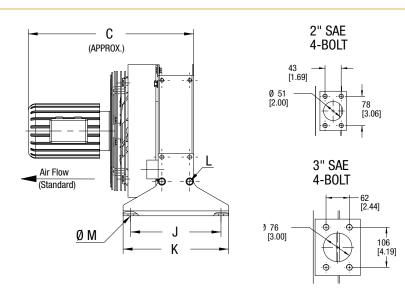
## A/AL SERIES DIMENSIONS

| Model<br>Size | А     | В     | C<br>(Approx.) | D     | E     | F    | G                          | н     | J     | К     | L                               | М      |
|---------------|-------|-------|----------------|-------|-------|------|----------------------------|-------|-------|-------|---------------------------------|--------|
| A/AL5         | 13.74 | 13.78 | 12.56          | 11.38 | 4.37  | 1.97 | #12 SAE<br>1 1/16-12 UN-2B | 11.93 | 7.09  | 8.66  | M6-1 X12MM<br>Bolt              | Ø 0.55 |
| A/AL8         | 14.25 | 13.78 | 13.27          | 11.85 | 4.84  | 2.48 | #12 SAE<br>1 1/16-12 UN-2B | 11.93 | 7.09  | 8.66  | (4 PL)                          | Ø 0.55 |
| A/AL10        | 15.91 | 15.75 | 14.50          | 12.54 | 4.87  | 1.50 | #16 SAE<br>1 5/16-12 UN-2B | 13.86 |       |       |                                 | Ø 0.55 |
| A/AL15        | 15.91 | 16.54 | 16.00          | 12.15 | 5.26  | 1.50 | #16 SAE<br>1 5/16-12 UN-2B | 14.65 | 7.09  | 8.66  | M8-1.25 X16MM                   | Ø 0.55 |
| A/AL20        | 19.60 | 21.65 | 15.50          | 16.24 | 4.87  | 1.50 | #20 SAE<br>1 5/8-12 UN-2B  | 19.76 | 1.03  | 0.00  | Bolt (4 PL)                     | Ø 0.55 |
| A/AL30        | 24.03 | 25.59 | 16.75          | 20.63 | 4.88  | 1.50 | #20 SAE<br>1 5/8-12 UN-2B  | 23.70 |       |       |                                 | Ø 0.55 |
| A/AL40        | 24.03 | 26.38 | 18.00          | 17.68 | 7.84  | 1.50 | #20 SAE<br>1 5/8-12 UN-2B  | 24.49 | 10.24 | 11.81 | M10-1.5                         | Ø 0.55 |
| A/AL55        | 25.89 | 30.31 | 19.50          | 19.50 | 7.84  | 1.50 | #20 SAE<br>1 5/8-12 UN-2B  | 28.32 | 10.24 | 11.81 | X20MM<br>Bolt (8 PL)            | Ø 0.55 |
| A/AL70        | 30.19 | 36.22 | 21.80          | 23.00 | 10.69 | 1.50 |                            | 34.22 | 21.10 | 22.64 |                                 | Ø 0.55 |
| A/AL90        | 30.19 | 37.01 | 23.30          | 21.00 | 10.69 | 1.50 | 2" SAE                     | 35.01 | 21.10 | 22.64 |                                 | Ø 0.55 |
| A/AL105       | 33.26 | 38.98 | 23.40          | 24.07 | 10.69 | 1.50 | 4-Bolt                     | 36.98 | 21.10 | 22.64 | M12-1.75<br>25MM<br>Bolt (8 PL) | Ø 0.55 |
| A/AL130       | 37.56 | 40.94 | 25.10          | 29.27 | 9.80  | 1.50 | FLANGE                     | 39.06 | 21.10 | 22.64 |                                 | Ø 0.55 |
| A/AL160       | 38.40 | 43.62 | 29.50          | 31.27 | 9.94  | 2.00 |                            | 40.17 | 14.72 | 17.72 |                                 | Ø 0.75 |
| A/AL215       | 46.96 | 49.49 | 30.80          | 36.03 | 12.73 | 2.00 | 3" SAE                     | 48.22 | 15.70 | 18.70 |                                 | Ø 0.75 |
| A/AL275       | 59.76 | 53.68 | 30.70          | 43.62 | 17.56 | 2.00 | 4-Bolt<br>FLANGE           | 50.34 | 17.67 | 20.67 | 3/4-10 x 1.75 Bolt<br>(8 PL)    | Ø 0.75 |



## COOLER DIMENSIONS A/AL





## SELECTION PROCEDURES

- The performance curves are based on the following: - 50 SUS Oil
- 50 °F Entering Temperature Difference (ETD)

If your application conditions are different, use the following selection procedure:

### STEP 1. DETERMINE THE HEAT LOAD

In most cases you can use 1/3 of the input horsepower. Example: 30 HP Power Unit = 10 HP Heat Load

### STEP 2. DETERMINE THE ACTUAL ETD DESIRED

Entering OIL Temperature - Entering AIR Temperature = ETD The entering oil temperature is the highest desired oil temperature. The entering air temperature is the highest anticipated ambient air temperature,


plus any pre-heating of the air prior to its entering the cooler.

#### STEP 3. CALCULATE THE ADJUSTED BTU/HR FOR SELECTION

| Horsepower | 50          | Horsepower For  |
|------------|-------------|-----------------|
|            | =           |                 |
| Heat Load  | Desired ETD | Selection Chart |

#### STEP 4. SELECT THE MODEL FROM THE **CURVES**

Read up from the GPM to the required heat rejection. Select any model on, or above this point.



## **ORDERING INFORMATION**





## AKG – A STRONG GLOBALLY INTEGRATED GROUP OF COMPANIES

AKG is a globally leading supplier of highperformance coolers and heat exchangers as well as customised system solutions, that comply with the highest quality standards.

On a world-wide scale, 2,800 employees work at 12 manufacturing facilities located in Germany, France, United Kingdom, Latvia, the U.S.A., China and India. Together with a number of additional oversea sales companies they are on duty around the clock. The longstanding and competent partnership with global OEM customers from 22 lines of business such as construction machinery, compressedair systems, agricultural and forestry machines, vehicle construction and many other fields of application give fresh and innovative impetus to the mobile and industrial standard type series.

AKG operates one of the world's largest research, development, measurement and validation centres for cooling solutions and customised applications.

For 90 years AKG's heat exchangers have stood for innovative solutions as well as highest engineering and manufacturing competence.

## Your AKG-Partner

Aluminum Coolers – Made by AKG DIN EN ISO 9001 : 2000